

TechDoc: SA C29(s) C29.051913EN



Champ C29, C29s

In this documentation you will find information about:

- Description
- Placement
- Maintenance
- Active / passive switch
- Connections
- Flying system
- Options
- Dynamic Damping Control
- Technical specifications

Description

Stand alone true full-range design with rotatable SA8535C neodymium Ribbon Compact Driver and long throw 15" woofers for powerful bass reproduction starting from 45 Hz (sounds like a C24 + B30 in one cabinet).

Placement

When placing the C29(s) you can use either the pole adaptor stand or the integrated Uni-Rig™ flying system. If used with a tube stand you can combine this with a SA subwoofer cabinet.

Maintenance

Maintenance on the C29(s), especially on the drivers and filters, is best left to official Stage Accompany service personnel. However, cleaning of the cabinet can easily be done by yourself with a damp lint-free cloth.

Active / passive switch

The 'active / passive' switch is located on the connector-panel of the C29(s) cabinet.

This switch is countersunk to avoid mistakenly switching of the 'active/passive' mode (Caution: never switch to another mode when the cabinet is in use!).

Connections

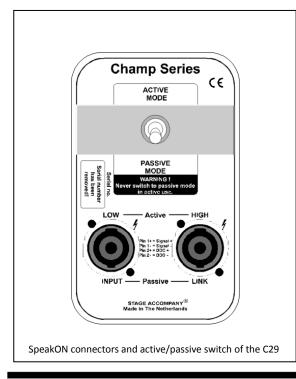
The C29(s) has two SpeakON NL4 connectors. If you use the C29(s) cabinet in 'passive' mode, read the descriptions below the connectors. If used in 'active' mode, read the descriptions above the connectors (Caution: incorrect connection when used in 'active' mode can cause damage to the loudspeaker components).

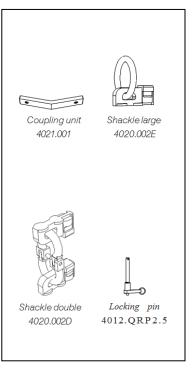
Flying system

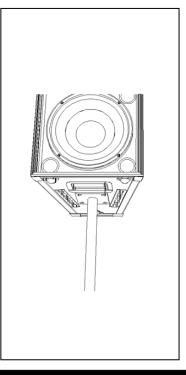
The C29s standard equipped with the Uni-Rig™ flying system. The accompanying "fly-ware" can be ordered at your local dealer

Options

The C29 and C29s are standard finished in SA Black Protexture, but is also available in any possible RAL color (Multi Color Option).

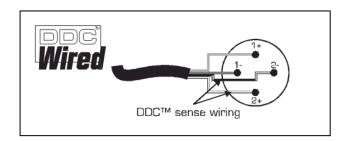






Wiring for DDC™

For absolute top quality sound reproduction, the C29(s) is equipped with Dynamic Damping Control™. The DDC™ system is based on two loudspeaker wires that return from the speaker to the (SA) amplifier. The picture on the right shows the wiring of a SpeakON NL4 connector in combination with the DDC $^{\text{TM}}$ system.



Technical specifications

Frequency response 45Hz - 30kHz (+/- 3dB) Transducers 2 x SA1513, 15" LF driver

1 x SA8535C, neodymium HF driver

Cross-over frequency 1400Hz

Nominal impedance 4Ω (passive), 4Ω LF (active), 13Ω HF (active)

100dB (passive), 100dB LF (active), 107dB HF (active) Sensitivity @ 1W/1m Max. RMS power 800W (passive), 800W LF (active), 60W HF (active) 2000W (passive), 2000W LF (active), 1000W HF (active) Max. Peak power

127dB/132dB (passive), 128/133dB LF (active), 125/137dB HF (active) SPL program/peak

Coverage angles (@ 2kHz H x V) 70° x 40°

Enclosure construction 15mm Birch plywood, 4 handles (C29s only), Protexture finish

Rigging integrated flying hardware (C29s only)

Front expanded steel with acoustic transparent cloth

Color SA Black, other colors on request

Connectors 2 x SpeakOn NL4, 1 x Low / 1 x High (active), 1 x Input/1 x link (passive)

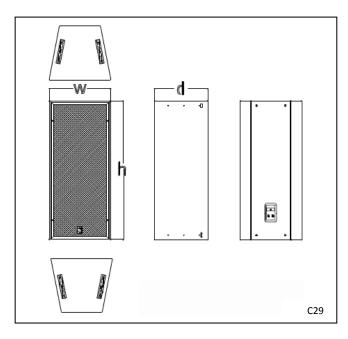
Physical dimensions (H x W x D) C29, 1158mm x 516mm x 450mm (45.6" x 20.3" x 17.7")

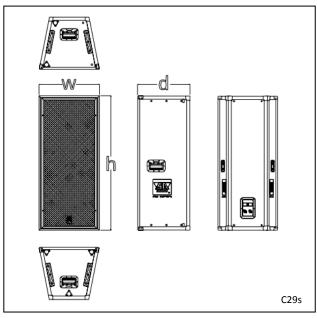
C29s, 1163mm x 521mm x 455mm (45.8" x 20.5" x 17.9")

Weight C29, 60kg (132.0lb)

C29s, 68kg (150.0lb)

Warranty 5 years limited (1 year on 'moving parts')







Stage Accompany by 2984 BR Ridderkerk The Netherlands Tel; 31 (0)180 426225 E-mail: info@StageAccompany.com