

TechDoc: SA S31 S31.021314EN



Screen S31

In this documentation you will find information about:

- Description
- Placement
- Maintenance
- Connections
- Options
- Dynamic Damping Control
- Recommendation
- Technical specifications

Description

The S31 from the Screen Series is a phase linear full-range 3-way cabinet, with a SA1230N long-excursion woofer with 4" voice-coil, a SA0651N mid-range driver in an ultra-slim sized MDF cabinet with on top a horn loaded SA8535C neodymium Ribbon Compact Driver.

The S31 is recommended for applications where high quality sound enhancement is needed where limited placement space is available.

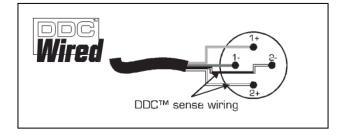
Placement

The Super Space Saving design enables the S31 to be flown behind the screen with a minimum of space required. Mounting is done by attaching cable or chain to two eyebolts, which are located on the side of the cabinet. The S31 can also be placed on a speaker dolly, platform or on the floor, since the bass reflex vents are located on the sides of the cabinet.

Please note that bass-response may vary with the position of the cabinet, through "acoustic coupling"! (floor, ceiling and wall reflections).

Wiring for DDC™

For absolute top quality sound reproduction, the S31 is equipped with Dynamic Damping Control [™]. The DDC[™] system is based on two loudspeaker wires that return from the speaker to the (SA) amplifier. The picture on the right shows the wiring of SpeakON NL4 connector in combination with the DDC[™] system.



Maintenance

Maintenance on the S31, especially on the drivers, is best left to official Stage Accompany service personnel.

However, cleaning of the cabinet can easily be done by yourself with a damp lint-free cloth.

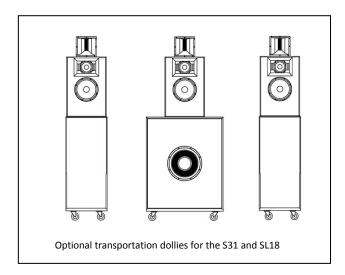
Connections

The S31 has two SpeakON NL4 connectors.

(Caution: when linking, make sure nominal impedance stays within amplifier specification!).

Options

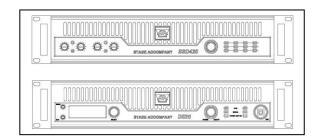
The S31 is standard finished in SA Black Protexture, but is also available in any possible RAL color (Multi Color Option™). If desired, specially crafted dollies are available on request.



Recommendation

To use the S31 we recommend the SSD420 (4-channel) or DS20 (2-channel) power amplifier. The SSD420's optional Extended Function Network (EFN^TM) provides dedicated filtering, power optimizing and protection for the S31 .

By using the DS20, dedicated DSP presets can be selected for optimum use of the S31.



Technical specifications

Frequency response : 44Hz - 30kHz (+/- 3dB) Transducers : $1 \times SA1230N$, 12" LF driver

1 x SA0651N, 6" MF driver

1 x SA8535C, neodymium HF driver

Enclosure construction : 16mm MDF, Protexture finish
Color : SA Black, other colors on request

Front : n.a.

Connectors : 2 x SpeakOn NL4 (linked)

Physical dimensions (H x W x D) : 1011mm (806mm, without the SA8535) x 536mm x 180mm (39.8" (31.7") x 21.1" x 7.1")

Weight : 27.2kg (148.1lb)

Warranty : 5 years limited (1 year on 'moving parts')

